

Hardtop & Sport fly

General Equipment list - North America

Hardtop version:







Sport fly version:







Upper galley version



GENERAL SPECIFICATIONS

Overall Length (L.O.A)*:	15,78 m	51'9"
Hull length:	14,17 m	46'6"
Overall width:	4,40 m	14'5"
Hull Beam:	4,38 m	14'4"
 Light displacement (EC): 		
 Hardtop version 	12 961 kg	28,566 lbs
 Sport fly version 	13 210 kg	29,115 lbs
Air draft:		
 Hardtop version 	5,34 m	17'6"
 Sport fly version 	5,09 m	16'8"
Draft (max):	1,16 m	3'10"
 Fuel tank capacity: 	2 x 650 L	2 x 172 US Gal
 Fresh water capacity: 	400 L	106 US Gal
 Maximum engine power: 	2 x 320 kW -	
	2 x 435 HP	2 x 435 HP
Max engine certification:	2 x 320 kW - 2 x 435 HP	2 x 435 HP

^{* (}with aft swim platform)

ARCHITECTS / DESIGNERS _

- Naval Architect: Beneteau Power Boats
- Design: Nuvolari & Lenard
 Interior accommodation: Andreani Design

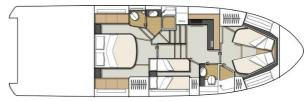
CE CERTIFICATION

- Category B 12 peopleCategory C 12 people

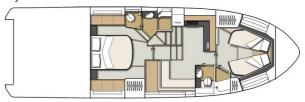
AIR STEP SYSTEM®

- R.L. Jeantet
- P. Tableau
- M. Tronquez

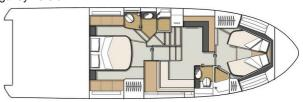
3 cabin layout:



2 cabin layout:



Upper galley version





Hardtop & Sport fly

General Equipment list - North America

STANDARD EQUIPMENT

CONSTRUCTION

- Air Step system[®]
- White hull
- Composition:
- Sandwich (polyester resin fiberglass balsa core)
 Hull counter molding laminated in monolithic (polyester resin fiberglass)
- Molding by infusion
- 9 Opening portholes (fitted with curtains)

DECK

- · Composition:
- Sandwich (polyester resin fiberglass balsa core)
- Deck counter molding laminated in monolithic (polyester resin fiberglass)
- Molding by infusion

DECK EQUIPMENT

- · Courtesy light in cockpit
- · Navigation lights

MOORING - ANCHORING GEAR

- · Bow fitting with anchor securing system
- 2 000 W Electric windlass (with remote control)
- 2 Forward cleats, 2 central and 4 aft in stainless steel

SAFETY ON DECK

- · Half open pulpit in stainless steel with guardrail and handrail
- 2 Stainless steel handrails on access to sidedeck steps
- 1 Taupe faux leather hand rail, behind the cockpit bench seat

COCKPIT

- · Access through a gate
- 8-seater outside benchseat (convertible into sunbed with optional table)
- Space for life raft for 12 people
- Storage locker for mooring lines and fenders
- Cockpit shower hose with hot water mixer tap / Cold water
- Swim platform
- Access cover to the engine room
- Access to the port side deck from the swim platform and the cockpit
- Stainless steel swimming ladder
- Garage for semi-rigid tender and engine about 2,90 m / 9'5"
- · Electrically-opened, using 2 electric struts
- · Access to engine room by the garage
- Aft galley (Option)

SPORT FLY (only on Sport fly versions)

- · Ladder to access in the cockpit
- · U-shaped salon for 6 persons
- Teak table
- Two seater copilot bench, convertible into sun pad
- Pilot seat
- · Instrument panel
- Engine function indicators on 4" digital display (Volvo)
- Space for electronics (12")

INTERIOR

- · Brown oak laminated floors
- · Woodwork Alpi matt walnut (standard)
- Woodwork brushed Alpi oak (Option)
- Teak floor in salon (Option)
- Carpet (Option)
- · Choice of assorted interior and exterior upholsetery:
- PVC Marlin Brilliant White (standard)
 Twin colored Marlin Brilliant White & Valencia Sisal PVC
- Sumbrella Chartres Dove

WHEELHOUSE

Headroom: 2.10 m / 6'11"

- 4-panel sliding window door with curtains (mirror tinted)
- · Lights (spotlights and indirect lights)

STEERING STATION

- Transparent windscreen, black-lacquered mullions
- 2 Windscreen wipers with washers
- Defogging system
- · Pilot and copilot bench with Bolster function, Black and Taupe PVC upholsterv
- White dashboard, Gloss black dashboard & Black faux leather padding
- Compass
- Engine function indicators on 4" VOLVO digital display
- USB socket (12 V)
- Glove box
- Space for electronics (16" or 19")
- 1 Taupe faux leather hand rail
- 2 Cup holders
- Opening porthole (starboard)
- Fiberglass hard-top with built-in electric sunroof (only on Hardtop versions)

SALON

Wheelhouse salon:

- 2 Large electric side glazed windows (Option)
- Bench seat 6 persons and wooden table matching the woodwork, Pedestal electric table
- · 2 seats facing sofa
- Stool
- Space for 40" screen television, Bose speakers (options)
- 2 110V Sockets
- Pre-wiring for 32" TV, Atoll audio system, Bose 2.1 Loudspeakers

LOWER SALON (2 cabin layout)

Headroom: 1,98 m / 6'6'

- · Bench seating 4 people
- Storage cupboards
- Opening hull porthole in salon
- 110 V Power outlet
- · Pre-wiring for 22" TV

OR: 3RD CABIN (3 cabin layout)

- 2 Single berths
- · Marine mattress
- Hanging locker + Storage cupboards
- 110 V Power outlet

GALLEY(Lower galley version)

Headroom: 1,98 m / 6'5"

- · Stainless steel sink with mixer tap
- Ceramic hob, 2 burners
- · Counter-top in light grey Corian
- · Microwave oven and grill
- 2 Drawer refrigerators (90 L) Cutlery storage
- · Garbage bin
- · Opening hull porthole
- Storage cupboards, Magic corner
- Taupe lacquered finish furnishing • 2 110V Sockets



Hardtop & Sport fly

General Equipment list - North America

GALLEY (Upper galley version)

Headroom: 2,10 m / 6'11"

- · Galley unit:
- Stainless steel sink with mixer tap
- Ceramic hob, 2 burners
- Corian countertop
- Storage
- Garbage bin
- Drawer refrigerator (75 L)
- Low stowage space:
- Corian countertop
- Microwave oven and grill
- 190 L Fridge Freezer
- Cutlery storage
- Opening hull porthole
- Storage cupboards, Magic corner
- Taupe lacquered finish furnishing
- 2 220V Sockets

OWNER'S CABIN (AFT)

Headroom: 1,89 m / 6'2"

- Double berth (1,62 m x 1,94 m / 5'4" x 6'4")
- Bed mounted on cylinder lifts with 3 stowage compartments
- Marine mattress with slatted base
- Padded bed headboard
- 2 Bedside tables, Hanging lockers, 6 Storage lockers
- · Spotlight and reading lighting, & Indirect light
- 2 110V Sockets
- · 2 Panoramic opening porthole-fitted windows with blinds
- Space for LED 32" screen television
- Mirror
- Pre-wiring for 32" TV, Atoll audio system, Bose 2.1 Loudspeakers

OWNER'S HEAD COMPARTMENT

Headroom: 1,95 m / 6'5"

- Electric toilet Tecma
- · Shower separated by translucent door
- Sink with mixer tap
- Mirror and storage space
- Automatic shower water drainage
- 110 V Power outlet
- · Opening hull porthole

VIP CABIN (FORWARD)

Headroom: 1,96 m / 6'5"

- 1 Double berth (1,42 x 1,90 m / 4'8" x 6'3")
- Marine mattress with slatted base
- · 2 Panoramic opening porthole-fitted windows with blinds
- Hanging locker, Shelves
- 110 V Power outlet
- Spotlight and reading lighting, & Indirect light
- Mirror
- Pre-wiring for 22" TV, Atoll audio system, Fusion Loudspeakers

VIP HEAD COMPARTMENT

Headroom: 1,97 m / 6'5"

- Electric toilet Tecma
- · Shower separated by translucent door
- Sink with mixer tap
- Mirror and storage space
- Automatic shower water drainage
- 110 V Power outlet
- Opening hull porthole

ENGINE

Propulsion IPS:

- Volvo 2 x IPS 600 2 x 435 HP/HP Diesel (2 x 320 kW) EVC-E + Joystick
- Fuel filter with decanter
- · Sea water filter
- · Air intakes on the deck for engine compartment cooling
- · Hot air extraction forced by electric ventilators
- · Engine room foam soundproofed
- Fire extinguishing system activated from the steering station
- · Stainless steel fuel fill
- 2 x 650 L / 172 US Gal Rotomolded fuel tanks
- Bow thruster

Steering system:

- · Hydraulic steering
- 2 Outdrives with counter rotating propellers

Volvo Software:

- Trip computer
- Cruise control
- · Single lever
- Low speed

ELECTRICITY _

- 24/110V electrical panel with Scheiber screen for controlling electrical appliances
- Radio-controlled wireless switches (without battery)
- 2 110 V 50 Hz 63A shore supply with 15 m cable
- 8 Batteries 12 V (4 engine batteries 50 Amp + 4 service batteries 140 Amp)
- 2 Electric bilge pumps
- 2 Extinguishers
- 12/24V inverter
- Battery charger 24 V 60 Amp
- Interior power outlet 110 V
- Spotlight and reading lighting
- 11 KVA 230 V / 60 Hz Generator
 2 KVA 115 V 50 Hz Inverter

PLUMBING

- 1 400 L / 106 US Gal Rotomolded water tank
- Stainless steel water fill
- Water pump for pressurizing hot/cold water system
- 60 L / 16 US Gal Water heater working off engine exchanger and 110 V
- Shore freshwater supply



Hardtop & Sport fly

General Equipment list - North America

TRIM LEVEL & PACKS

TRIM LEVEL

	ESSENTIAL	LOUNGE
Protective covers exterior upholstery		•
Glendining Cable master		
Drawer refrigerator in salon (75 L)		
Ship Control		
Garmin 17" multi-function GPS screen and Depth sounder		
For Sport fly version: Garmin 12" screen on flybridge		
 Atoll audio system, Bose 2.1 speakers in the salon and Fusion speakers in the cockpit (+ For Sport fly version: Speakers on flybridge) 	•	
Teak slatted swim platform	•	
Storage cupboard, in the cockpit		
Tender launching system (winch and rollers)		
Forward sun mattress with adjustable backrest		
Luxe leather steering wheel		

PACKS

ELECTRONIC PACK

- Fitted Auto pilot
- Garmin Broadband 4G Radar
- · Wifi module for ipad
- · Aft camera
- VHF + AIS Garmin
- For Sport fly version: Dual-station VHF

SPORT CHIC PACK

- Luminous ceiling, in owner's cabin
- Faux leather furniture tops
- 2 Mattresses, in owner's cabin

OPTIONS

INTERIOR / ONBOARD COMFORT __

- Mediterranean A/C 57 000 BTU 110 V
- Tropical A/C 63 000 BTU 110 V
- Diesel heater "air pulse" (in wheelhouse, Cabins, lower salon)
- Dishwasher
- Washer / dryer 110 V / 50 Hz
- Marlin Brilliant White & Valencia Sisal two-color PVC salon upholstery
- Sumbrella Chartres Dove salon upholstery
- Taupe carpet
- Ivory carpet
- · Berber Dune carpet
- freezer
- Central vacuum system
- Yacht Case Elle Deco Tableware
- Mosquito screens
- Venetian blinds, in salon
- Teak floor, in salon (does not include the steering station)

EXTERIOR

- Marlin Brilliant White & Valencia Sisal two-color PVC exterior upholstery
- Sunbrella Chartres Dove exterior upholstery
- Protective covers exterior upholstery
- Side electric wheelhouse windows
- Sunworker Black exterior wheelhouse curtains
- Retractable black electric blind, in the cockpit (only on Hardtop versions)
- Aft galley (On swim platform)
- Hydraulic swim platform (max load 350Kg)
- Integrated hydraulic gangway
- · Fresh water deck washing pump
- · Complete mooring/anchoring kit
- Extra joystick in cockpit
- Underwater lights
- Dinghy cradle integrated into swim platform
- Williams Minijet 280 Tender
- · Grey blue and white hull
- Hull wrap
- Graphite Fly bimini (only on Sport fly versions)
- Graphite Aft cockpit enclosure (only on Sport fly versions)
- Drawer fridge on Sport fly (only on Sport fly versions)
- Automatic trim tabs (Zipwake)